
Chain GLE SERIES

Innovative magnet end cap, easy intallation without screws;

Multi-corner connectors are available: 180 ° straight, L-type, T-type, X-type;

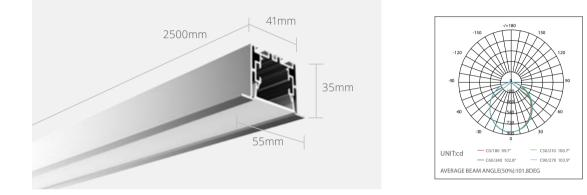
Various of customized services: customized color, size, material and so on.




Profile
PC cover
End cap
LED
Recessed accessories
Driver



GLE 5535






Standard





Optional







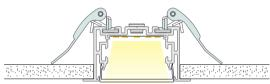
Chain GLE Series Installation


Recessed Schematic diagram

Step1: "LEXXXX-RN" type Clip set to profile body Step2: 90 ° rotation pressing button on profile

Recessed Schematic diagram

Step1: "LEXXXX-RB" type Clip set to profile body Step2: Push the body up , stuck with the wall







Chain Series LED Linear Light





Home Lighting



Office Lighting



Commercial Lighting



Industrial Lighting

